


Profile Job Aid



Getting Started

Click the Profile icon to manage a variety of features and functions

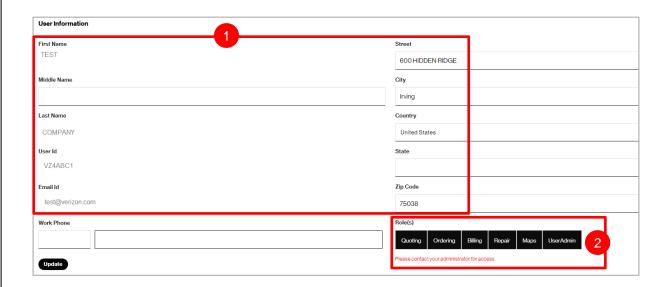
- Click the **Profile** icon
- 2. Use the **Expand All** button to open all the sections at one time



User Information

View User ID details

- View User Credential details
- 2. View enabled roles



Password & Security

Manage User credentials

 Change your Secret Question, Password, Email and Mobile Telephone Number





Profile Job Aid



Companies

Manage Companies

View and manage the Companies linked to your profile



Notifications

Manage Notifications

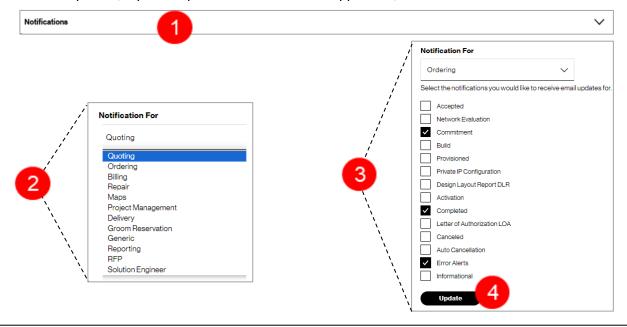
Subscribe to informational notifications based on your assigned role(s)



Alerts

Manage Alerts

- Within the Notifications section
- 2. Select the Notification category (available options presented are based on assigned roles)
- 3. Select the checkbox(es) beside the notification you would like to receive email updates for
- 4. Click update (Repeat steps 2-4 for each role as applicable)





Profile Job Aid



Worklist Configuration

Manage Worklist

- Drag and drop worklist functions to be displayed in desired order
- Click Apply

Before

