

Software Defined Interconnect (Ethernet) **Order Job Aid**



SDI enables same day activation of a virtual layer 2 access loop Ethernet E-Line and Ethernet E-LAN services to Equinix IBX data centers globally.

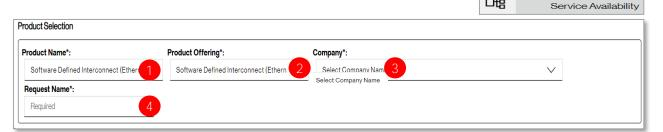
Getting Started | Quote

- A Quote must be initiated prior to the order submission process. Please refer to the following Quote Job Aid: Software Defined Interconnect (Ethernet)
- Complete the Quote process
- The Quote will be displayed in the Request Worklist once submitted

Order Process

From the **Shop** menu, select **Direct to Order:**

- Select Product Name: Software Defined Interconnect (Ethernet)
- 2. Select Product Offering: Software Defined Interconnect Ethernet
- Select Company Name
- 4. Enter Order name | Request Name



- Request Type: Order
- 2. Choose Order Type: Install Change Move as applicable
- 3. Select Requested Due Date
- **Enter Contact Name**
- **Enter Contact Email**
- **Enter Contact Phone number**
- Upload file (*if a Template is 7. needed download from the template icon). A Quote PDF should be uploaded along with template file to limit order delays.
- 8. Enter Remarks if desired

Click Submit

Note: Order will be displayed on the Order Worklist



币

宫

品

Shop

Quote

Direct to Order



Software Defined Interconnect (Ethernet) Order Job Aid

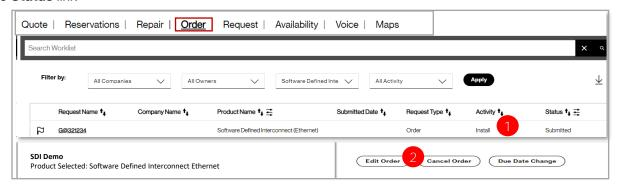


SDI enables same day activation of a virtual layer 2 access loop Ethernet E-Line and Ethernet E-LAN services to Equinix IBX data centers globally.

Update a submitted Request

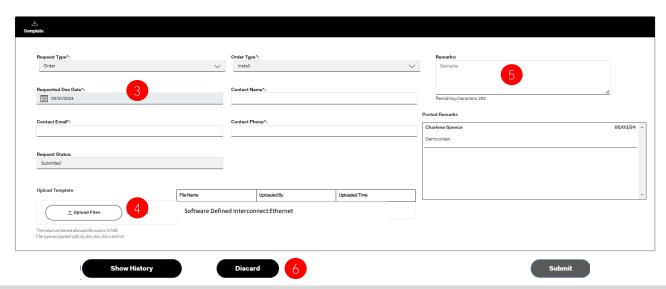
From the Order Worklist

Click the Status link



- 2. Select Edit Order to make changes (if needed)
- Update Requested Due Date (if needed)
- 4. Upload the revised template with a new file name (as applicable)
- Add Remarks (as desired)
- 6. Use the **Discard** button to exit the request with no changes

Click Submit to proceed



Milestones

Additional Detail:

Use the following link to manage **Sups** & **Milestones**