

Software Defined Interconnect PIP Order Job Aid



SDI enables same day activation of a virtual layer 2 access loop for Private IP services to Equinix IBX data centers globally.

Getting Started | Quote

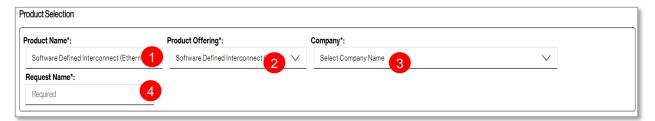
- A Quote must be initiated prior to the order submission process. Please refer to the following Quote Job Aid: Software Defined Interconnect (PIP)
- Complete the Quote process
- · The Quote will be displayed in the Request Worklist once submitted

Order Process

From the Shop menu, select Direct to Order:

- 1. Select Product Name: Software Defined Interconnect
- 2. Select Product Offering: Software Defined Interconnect (PIP)
- 3. Select Company Name
- 4. Enter Request Name (minimum of 4 characters maximum of 25)





- Request Type: Order
- Choose Order Type: Install|Change| Move as applicable
- 3. Select Requested Due Date
- 4. Enter Contact Name
- 5. Enter Contact Email
- 6. Enter Contact Phone number
- 7. Upload file (*if a Template is needed download from the template icon). A Quote PDF should be uploaded along with template file to limit order delays.

Submit

8. Enter Remarks if desired

Click Submit

Note:

Order will be displayed on the Order Worklist



Software Defined Interconnect PIP Order Job Aid

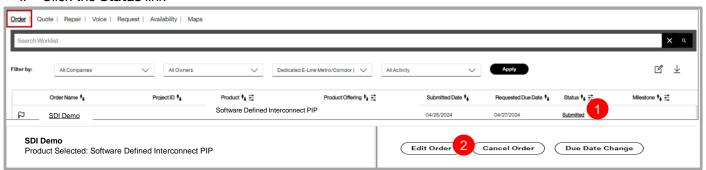


SDI enables same day activation of a virtual layer 2 access loop for Private IP services to Equinix IBX data centers globally.

Update a submitted Request

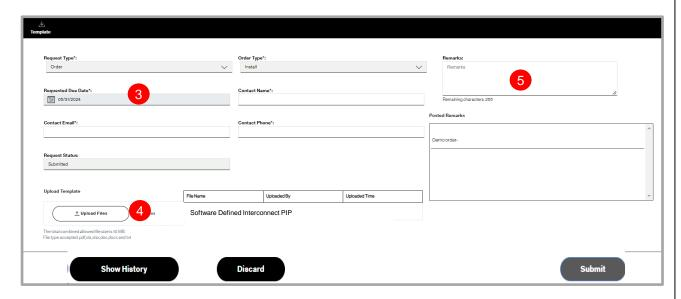
From the Order Worklist

Click the Status link



- 2. Select **Edit Order** to make changes (if needed)
- Update Requested Due Date (if needed)
- 4. Upload the revised template with a new file name (as applicable)
- Add Remarks (as desired)
- 6. Use the **Discard** button to exit the request with no changes

Click **Submit** to proceed



Milestones

Additional Detail:

Use the following link to manage **Sups** & **Milestones**