

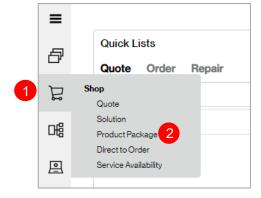
# Internet Dedicated Services & Fixed Wireless Access (FWA) Quote Job Aid



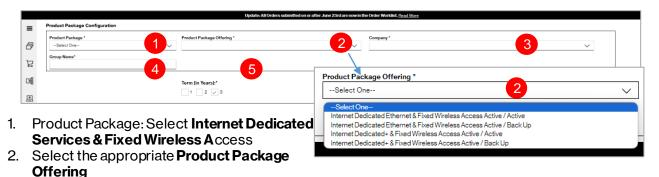
### **Getting Started**

#### From the Hamburger Menu

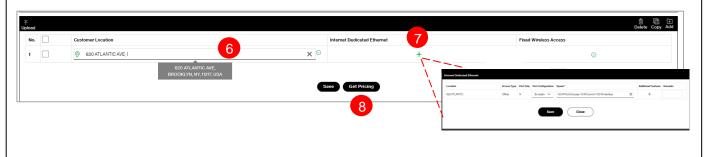
- 1. Click on Shop
- 2. Click on Product Package



### **Product Package Configuration**



- 3. Choose the appropriate Company
- 4. Modify the **Group Name** (if desired)
- Select Term
- 6. Enter **Customer Location** and select address from the dropdown
- 7. Click the plus (+) to enter Internet options and Additional features & click Save
- 8. Click Get Pricing





## Internet Dedicated Services & Fixed Wireless Access (FWA) Quote Job Aid

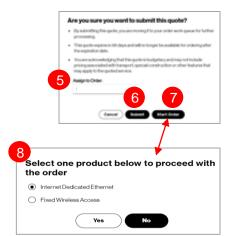


### **Product Package Configuration continued**

Note: FWA pricing is not included in quote. Refer to your FWA contract for applicate plans and test



- Hover over MRC/NRC to review a breakdown of the price (if needed)
- 2. Click the checkbox to select the Price Quote
- 3. Click Accept to acknowledge the budgetary quote
- 4. Submit Quote
- 5. Choose the Order Assignee (if desired)
- 6. Click Submit (this action moves the submitted quote to the Order Worklist to be worked on at a later time) or
- 7. Click Start Order (this action allows you to immediately begin working on the order)
- 8. Select Internet Dedicated Ethernet or Fixed Wireless Access to proceed with order



### **Quote Summary Functions**

- 1. Use **Download** to access quote/pricing CSV file
- 2. Click **Refresh** to reload the page
- 3. Choose Accept to agree to the Price Quote
- 4. Click Edit Group to:
  - Edit or Modify guotes in an Open or Error status
- 5. Click **Delete** to remove one, several or all quotes
- 6. Click **Submit** to process and submit the Quote
- 7. Click **PDF** to generate a PDF document for one quote at a time



#### **Quoting Tips**

- 1. A quote must be submitted to order for it to be converted to an order
- 2. Quotes in Submitted, Pricing Requested or Pricing Review status cannot be edited
- 3. In order to generate an additional quote, add a new row to the group and populate the requested information
- 4. Co-location addresses will default to Off Net pricing (Co-location override must be selected via Additional Features during the quote journey)
- 5. From the Quote Summary page, the group quote information can be downloaded into a csv file
- 6. You can manually add up to 250 locations